

## Meeting Agenda

#### **SUD OVERSIGHT POLICY BOARD**

Wednesday, March 4, 2020 4:00 PM Board Room – CMH of Ottawa County 12265 James Street, Holland, MI 49424

Conference: 917-408-6563 PIN: 100 148 1408

- 1. Call to Order Chair
- 2. Roll Call/Introductions Chair
- 3. **Public Comment** Chair
- 4. **Conflict of Interest** Chair
  - a. Opportunity for declaration by any member to whom it may apply
- 5. **Review/Approval of Agenda** Chair (Attachment 1)

**Suggested Motion:** To approve the March 4, 2020 LRE Oversight Policy Board meeting agenda as presented

6. **Review/Approval of Minutes –** Chair (Attachment 2)

**Suggested Motion:** To approve the December 4, 2019 LRE Oversight Policy Board meeting minutes as presented

- 7. Regular Committee Business
  - a. Budget Status Report Maxine Coleman
    - i. Statement of Activities January 2020 (Attachment 3)
  - b. FY2020 Budget Amendment #1 (Attachment 4)

**Suggested Motion:** The Oversight Policy Board approves the amended allocation of PA2 funds as presented and recommends that the LRE Board of Directors approve the non-PA2 fund budgets for SUD services as presented

- 8. Old Business
- 9. New Business
  - a. Welcome new members (Attachment 5)
  - b. Election of officers 2020
  - c. Bylaw Review
    - i. Meeting frequency
    - ii. Licensing application process
  - d. Mercy Life Counseling Muskegon/HW Plan (Attachment 6)
  - e. Change in Regional Prevention Service Providers

- 10. **SUD Director Update –** Stephanie VanderKooi (Attachment 7)
  - a. MDOC
  - b. Tobacco21 Legislation (Attachment 8)
    - i. Legislation Activity Grid Review (Attachment 9)
  - c. Talk Sooner Campaign (Attachment 10)
  - d. GAIN Implementation on hold
  - e. Vaping Prevention Strategies
  - f. Gambling Disorder Regional Meeting July 29 (Attachment 11)
  - g. Dr. Corey Waller Presentation (Attachment 12)
- 11. Data Reports (Attachment 13, 14)
  - a. Prevention Data
  - b. Treatment Data
- 12. Regional Updates Greg Hofman, LRE CEO; Mark DeYoung
- 13. Roundtable Discussion Chair
- 14. Next Meeting June 3, 2020 4:00 PM at CMH of Ottawa County
- 15. **Adjournment** Chair





#### Meeting Minutes (proposed)

#### SUD OVERSIGHT POLICY BOARD

Wednesday, December 4, 2019 4:00 PM Board Room – CMH of Ottawa County 12265 James Street, Holland, MI 49424

#### **CALL TO ORDER**

As Mr. Sweeney LRE Oversight Policy Board Chair was delayed, Ms. VanDerKooi called the December 4, 2019 meeting to order at 4:05 p.m.

#### **ROLL CALL/INTRODUCTIONS** – Chair

In attendance: Al Dannenberg, Mark DeYoung, Marcia Hovey-Wright, Richard Kanten, Kate

KestelootOScarbrough, Bryan McKissack, Stan Ponstein, David Parnin, Sarah

Sobel, Stan Stek, James Storey, Patrick Sweeney

Phone: Shelly Cole-Mickens, Rebecca Lange, Molly Reid, Joan Runnels, Andrew Sebolt

#### PUBLIC COMMENT

No public comment

#### **CONFLICT OF INTEREST**

No Conflicts declared

#### REVIEW/APPROVAL OF AGENDA - Chair

OPB 19-016 Motion: To approve the December 4, 2019 LRE Oversight Policy Board meeting

agenda as presented

Moved by: Dannenberg Support: Kanten

**MOTION CARRIED** 

#### REVIEW/APPROVAL OF MINUTES - Chair

OPB 19-017 Motion: To approve the September 4, 2019 LRE Oversight Policy Board meeting

minutes as presented.

Moved by: Dannenberg Support: DeYoung

**MOTION CARRIED** 

#### **REGULAR COMMITTEE BUSINESS**

#### **Licensing Applications Presentation(s)**

NXT Phase Solutions – Kenneth Laakko

Mr. Laakko shared information on programs and services offered by NXT Phase Solutions. The organization's primary focus will be on driver's license assessments and educational programs, working to help individuals get their license back. NXT Phase has developed an on-line educational program. Clients are self-pay and no public funding is needed. The organization has received grants through Washtenaw County. No treatment services are provided.

OPB 19-018 Motion: LRE Oversight Policy Board to recommend that NXT Phase Solutes be

granted a Substance Abuse License through LARA

Moved by: Stek Support: Ponstein

MOTION CARRIED

#### Hope Network Behavioral Health – Lyndsay Martin

- a. Robert Brown Center
- b. Pivot

Hope network has received a grant through the state of Michigan to pilot a sub-acute detox service for co-occurring enhanced crisis residential service. Pivot is 16-bed unit located in Grand Rapids; Robert Brown Center is a 6 bed facility located in Holland.

The intention of the program is to provide behavioral health crisis residential for Mental Health, Co-occurring or Substance Use Disorders. This is expected to be short, acute-phase residential treatment. Individuals needing longer residential treatment will be diverted to other providers. The goal is to move individuals to lower level of care as soon as possible. The service is available to anyone in the community in crisis and will be provided on a first-come, first-served bases.

Hope Network is working to establish relationships with Outpatient SUD providers in the region. Pre- and post-scales and other tools will be used to determine improvement during an individual's stay. Hope is working with LRE to better understand and analyze outcomes data. The website is being updated and brochures will be available. This pilot will be run in 2020 to gather data and understand effectiveness of the program.

OPB 19-019 Motion: LRE Oversight Policy Board to recommend that HOPE NETWORK ROBERT BROWN CENTER and HOPE NETWORK PIVOT each be granted a Substance Abuse License through LARA

Moved by: Hovey-Wright Support: Parnin

MOTION CARRIED

#### <u>Lazarusman Counseling</u> – Cedric Scott

Mr. Scott holds an LLC and CAC. Lazarusman Counseling was created to provide counseling services for individuals to explore their substance use disorder. Intended beneficiaries are adults and youth seeking treatment for Mental Health and Substance Use Disorders. Services are funded through self-pay arrangements. Follow up contact is made when authorized by the recipient.

OPB 19-020 Motion: LRE Oversight Policy Board to recommend that Lazarusman Counseling be

granted a Substance Abuse License through LARA

Moved by: Dannenberg Support: Kesteloot-Scarbrough

**MOTION CARRIED** 

#### **Budget Status Report** – Maxine Coleman

Statement of Activities – September 2019

Ms. Coleman reviewed preliminary reports for FY2019. Final report is due in February to the State. Budget adjustments will be made where appropriate. It is anticipated that the region will be overspent in Healthy Michigan and Medicaid SUD.

#### **OLD BUSINESS**

No Old Business

#### **NEW BUSINESS**

#### **Legislation Activity Grid Review** – Stephanie VanDerKooi

OPB members reviewed the grid to identify items that may require action and/or be prioritized for making recommendations to the Legislative Advocacy Committee of the Board.

Board members recommend that House Bills 4345, 4346, 4366 and 4367 be reviewed closely. Ms. VanDerKooi will forward these bills to the Legislative Advocacy Committee for further study.

#### Board Roster – Reappointment

Annual election of officers will be held during the March 4, 2020 meeting. Members whose terms are set to expire at the end of 2019 should contact their local Board of Commissioners to seek reappointment.

#### <u>SUD DIRECTOR UPDATE</u> – Stephanie VanderKooi

#### **Partnership for Success**

Report reflects data for year four of a five-year federal grant. The state identified which counties would participate (Muskegon, Mason, Oceana).

#### **SUD Data Reports**

LRE Board requested prevention and treatment numbers. FY20 data will be available in March. Members requested that trendlines be added to the report.

#### **FY19 Prevention Numbers Served**

Numbers served by provider and by county.

#### **Gambling Disorder Grant Allocations**

Upon completion of the strategic plan, an RFP was published seeking Gambling Disorder services from providers in the region. Proposals were submitted and five awards granted. These awards are grant funded and it is anticipated that funds will continue to be available after 9/30/2020. Stephanie has requested an additional \$40K to fund training for providers for gambling disorder treatment.

The State has asked that LRE present at the statewide conference in March.

#### **GAIN Pilot**

It was recently reported at a meeting that Director Gordan is reviewing the tool to determine if it is a tool that will be used statewide. For the time being, LRE will continue with implementation. A pilot program with Wedgwood Christian Services is underway to compile data toward better understanding of client engagement and site administrator experience. LRE has contracted with a GAIN Coordinator to assist with regional implementation.

#### **MDOC (Michigan Department of Corrections)**

Contract language has been delivered to MDHHS; waiting on approval. If approved, contract requirements will begin April 1 and will require that the PIHP oversee treatment for individuals coming out of prison who require SUD treatment.

#### REGIONAL UPDATES - Greg Hofman, LRE CEO; Mark DeYoung, Stan Stek

- Contract with MDHHS: LRE is currently operating on a month-to-month (30-day) contract with MDHHS while terms are established. Discussions are going well and moving forward. Looking to have an agreement that will take LRE through to the end of FY2021. LRE will continue to be the PIHP under the agreement with the state. However, there will be significant changes in the governance model and bylaws and operating agreement will be updated.
- State increased the behavioral health budget for FY2020; however, PIHPs are concerned with how revenue is being distributed. A group of financial experts is working with the state's actuaries to understand where the anomalies are originating.
- Past deficit: If the public/private venture with Beacon is to succeed, the state must determine how to address some of the deficits that are lingering in the behavioral health system.
- Director Gordon's presented his vision for Michigan's behavioral health system to the Joint House and Senate Appropriations committee. The plan will be presented to constituents and individuals receiving services. It appears the state is willing to look at various models. Full integration of physical and medical health would be required.
- LRE continues to work with Beacon Health Options to develop the managed care system

#### **ROUNDTABLE DISCUSSION – Chair**

Ms. Kesteloot-Scarbrough provided an update on recovery congregations. Dr. Monty Bourke presented on November 18 to the five recovery congregations and met with providers and other congregations that might be interested in participating.

Ms. Cole Mickens commented on the PA2 funding issues, noting that the region has an effective recovery-oriented system of care. It is possible that PA2 dollars are significantly lower due to the quality of service provided in the region. She inquired as to the availability of data focusing on outcomes related to individuals in treatment and long-term outcomes for those in recovery, particularly from alcohol?

NEXT MEETING – March 4, 2019 4:00 PM at CMH of Ottawa County

ADJOURNMENT - Chair	
OPB 19-021 Motion: To adjourn the Dece	ember 4, 2019 LRE Oversight Policy Board meeting
Moved by: Dannenberg MOTION CARRIED	Support: Hovey-Wright
Mr. Sweeney adjourned the December 4,	, 2019 LRE Oversight Policy Board meeting at 5:49 PM.
Patrick Sweeney LRE OPR Chair	
Patrick Sweeney, LRE OPB Chair	

# Lakeshore Regional Entity Substance Use Disorders FY20 Block Grant Expenditures

•			
•			
9/30/2020	1/31/20	)20	
FY20 Budget FY	20 Budget to Date	Actual	Budget to Actual Variance
Lo Daagoti .	Lo Buugot to Buto	, totaa.	
7,427,701	2,475,900	2,240,320	235,580
7,427,701	2,475,900	2,240,320	235,580
231,587	77,196	69,130	8,066
21,501	7,167	8,269	(1,102)
161,996	53,999	76,099	(22,100)
152,613	50,871	172,916	(122,045)
5,500	1,833	1,556	277
57,687	19,229	61,508	(42,279)
51,975	17,325	20,051	(2,726)
206,822	68,941	65,583	3,358
27,467	9,156	23,577	(14,422)
74,643	24,881	35,078	(10,197)
20,191	6,730	13,108	(6,378)
97,911	32,637	18,255	14,382
255,798	85,266	59,816	25,450
16,517	5,506	17,926	(12,420)
185,311	61,770	125,036	(63,265)
63,966	21,322	46,011	(24,689)
404.0==			
101,957	33,986	28,292	5,694
•			68,284
	•	•	100,458
	•	•	321,760
*	•	•	(87,922)
			61,017
7,427,701	2,475,900	2,276,699	199,201
0	0	(36,379)	36,379
	Year Ending 9/30/2020 FY20 Budget FY. 7,427,701 7,427,701 231,587 21,501 161,996 152,613 5,500 57,687 51,975 206,822 27,467 74,643 20,191 97,911 255,798 16,517 185,311	Year Ending         Year To           9/30/2020         1/31/20           FY20 Budget FY20 Budget to Date           7,427,701         2,475,900           7,427,701         2,475,900           231,587         77,196           21,501         7,167           161,996         53,999           152,613         50,871           5,500         1,833           57,687         19,229           51,975         17,325           206,822         68,941           27,467         9,156           74,643         24,881           20,191         6,730           97,911         32,637           255,798         85,266           16,517         5,506           185,311         61,770           63,966         21,322           101,957         33,986           506,204         168,735           1,009,640         336,547           2,819,905         939,968           950,352         316,784           408,158         136,053           7,427,701         2,475,900	9/30/2020         1/31/2020           FY20 Budget FY20 Budget to Date         Actual           7,427,701         2,475,900         2,240,320           231,587         77,196         69,130           21,501         7,167         8,269           161,996         53,999         76,099           152,613         50,871         172,916           5,500         1,833         1,556           57,687         19,229         61,508           51,975         17,325         20,051           206,822         68,941         65,583           27,467         9,156         23,577           74,643         24,881         35,078           20,191         6,730         13,108           97,911         32,637         18,255           255,798         85,266         59,816           16,577

As of February 6, 2020

# Lakeshore Regional Entity Substance Use Disorders FY20 PA2 Expenditures

	Year Ending	Preliminary Yea	r To Date	
	9/30/2020	1/31/202	20	
	E)/00 B	5) (00 B B .		Budget to Actual Variance
PA2	FY20 Budget	FY20 Budget to Date	Actual	variance
Operating Revenues				
PA2 Liquor Tax - Current FY	3,711,375	1,237,125	0	1,237,125
Total Operating Revenues	3,711,375	1,237,125	0	1,237,125
Expenditures - Prevention	2,1 1 1,0 1	1,201,120		1,201,120
Allegan County CMH - Prevention	156,004	52,001	0	52,001
Arbor Circle / Pathways - Prevention	299,387	99,796	0	99,796
Chery Street Health Services - Prevention	114,313	38,104	0	38,104
District 10 Health Department - Prevention	60,543	20,181	0	20,181
Family Outreach Center - Prevention	37,533	12,511	0	12,511
Kent County Health Department - Prevention	136,637	45,546	0	45,546
Muskegon Community Health Project - Prevention	24,818	8,273	0	8,273
Network 180 - Prevention	154,202	51,401	0	51,401
Ottawa County Community Mental Health	51,000	17,000	15,752	1,248
Ottawa County Health Department - Prevention	53,483	17,828	0	17,828
Public Health Muskegon County - Prevention	224,689	74,896	750	74,146
Wedgwood Christian Services - Prevention	69,034	23,011	0	23,011
Expenditures - Treatment				
Treatment Payments to Members				
Allegan County CMH	85,359	28,453	0	28,453
Healthwest	240,377	80,126	0	80,126
Network180	1,545,225	515,075	0	515,075
Ottawa County CMH	350,174	116,725	0	116,725
West Michigan CMH	108,597	36,199	0	36,199
Total Expenditures	3,711,375	1,237,125	16,502	1,220,623
Total Change in Net Assets	0	0	(16,502)	16,502

As of February 6, 2020

# Lakeshore Regional Entity Substance Use Disorders FY20 Healthy MI Plan Treatment Expenditures

Year To Date Through 1/31/2020

	CMHSP LRE - Admin LRE LRE % of					LRE % of
CATEGORY	HMP		HMP		HMP Budget Totals	
CATEGORI		YTD Totals		YTD Totals	Timi Buaget rotals	Budget opent
		· · · · · · · · · · · · · · · · · · ·		112 101410		
Total Expenditures for Treatment Services	\$	2,568,992.03	\$	-	\$ 7,008,620.00	36.65%
Women's Specialty Services	\$	156,194.86	\$	-	\$ 540,761.00	28.88%
Other Specialty Services	\$	-	\$	-	\$ -	0.00%
Access Management System	\$	90,675.09	\$	-	\$ 213,542.00	42.46%
General Administration	\$	79,496.70	\$	31,279.32	\$ 459,800.00	24.09%
GRAND TOTAL OF SA EXPENDITURES		2,895,358.68	\$	31,279.32	\$ 8,222,723.00	35.59%
SOURCE OF FUNDS						
Healthy MI Plan	\$	2,895,358.68	\$	31,279.32	\$ 8,222,723.00	35.59%
Other: Local	\$	-	\$	-	\$ -	0.00%
Other: Federal	\$	-	\$	-	\$ -	0.00%
Fees	\$	-	\$	-	\$ -	0.00%
TOTAL FUNDING	\$	2,895,358.68	\$	31,279.32	\$ 8,222,723.00	35.59%

# Lakeshore Regional Entity Substance Use Disorders FY20 Medicaid Treatment Expenditures

Year To Date Through 1/31/2020

CATEGORY		CMHSP Medicaid YTD Totals		LRE - Admin Medicaid YTD Totals		LRE ledicaid Budget Totals	LRE % of Budget Spent
Total Expenditures for Treatment Services	\$	1,724,391.01	\$	-	\$	5,299,685.00	32.54%
Women's Specialty Services	\$	204,619.36	\$	-	\$	952,295.00	21.49%
Other Specialty Services	\$	-	\$	-	\$		0.00%
Access Management System	\$	67,408.35	\$	-	\$	169,216.00	39.84%
General Administration	\$	62,830.77	\$	25,015.32	\$	359,336.00	24.45%
GRAND TOTAL OF SA EXPENDITURES	\$	2,059,249.49	\$	25,015.32	\$	6,780,532.00	30.74%
SOURCE OF FUNDS							
Medicaid	\$	2,059,249.49	\$	25,015.32	\$	6,780,532.00	30.74%
Other: Local	\$	-	\$	-	\$	-	0.00%
Other: Federal	\$	-	\$	-	\$	-	0.00%
Fees	\$	-	\$	-	\$	-	0.00%
TOTAL FUNDING	\$	2,059,249.49	\$	25,015.32	\$	6,780,532.00	30.74%

# Lakeshore Regional Entity Oversight Policy Board

ACTION REQUEST SUBJECT: LRE SUD Budget Amendment 1

• Approval of PA2 Funds

 Advice and Recommendation to LRE Board for Budgets Containing non-PA2 (non-Local) Funds

MEETING DATE: March 4, 2020

PREPARED BY: Maxine Coleman, LRE Interim CFO

#### **RECOMMENDED MOTION:**

#### **The Oversight Policy Board:**

(a) Approves the allocation of PA2 funds for the LRE as summarized below.

(b) Advises and recommends that the LRE Board approve the non-PA2 fund budgets for SUD services as summarized below.

#### **SUMMARY OF REQUEST/INFORMATION:**

- Public Act 500 of 2012 requires each PIHP region to establish an Oversight Policy Board with certain roles and responsibilities relative to substance abuse services.
- The Lakeshore Regional Entity Oversight Policy Board is the Oversight Policy Board for Region 3 PIHP.
- Among other functions, the Oversight Policy Board is responsible to approve budgets which contain local funds and to advise and recommend budgets containing non-local funds to the LRE board for services within the region.

**STAFF:** Maxine Coleman, LRE Interim CFO **DATE:** March 2, 2020

#### FY2020 LRE SUD Budget Amendment 1 Summary:

						<u>Healthy</u>	
PREVENTION (direct by LRE)	<b>Block Grants</b>	PFS II	<u>SDA</u>	<u>PA2</u>	<b>Medicaid</b>	<u>Michigan</u>	<b>TOTAL</b>
Allegan County	\$ 255,711			\$105,289			\$ 361,000
Kent County	965,449			482,769			1,448,218
Lake County	7,613			2,387			10,000
Oceana County	44,861	103,411		29,148			177,420
Mason County	27,752	103,411		23,757			154,920
Muskegon County	350,456	103,411		115,633			569,500
Ottawa County	133,340			322,660			456,000
LRE Regional Projects	585,103	14,000					599,103
LRE Administration & Staffing	132,237	7,501					139,738
PREVENTION TOTAL	\$ 2,502,522	\$ 331,734	\$0	\$1,081,643	\$0	\$0	\$ 3,915,899
TREATMENT (delegated to CMHSPs)							
Allegan	\$1,010,102		\$13,744	\$85,359	\$633,911	\$839,998	\$2,583,114
Healthwest	1,294,114		27,526	314,784	1,751,115	2,456,815	5,844,354
Network 180	3,424,427		115,669	1,288,849	3,946,480	5,533,717	14,309,142
Ottawa	1,440,928		25,597	257,174	888,275	1,398,196	4,010,170
West Michigan (Lake, Mason Oceana)	759,436		14,687	90,566	618,154	884,028	2,366,871
Beacon (SUD)					279,841	437,425	717,266
LRE Staffing	101,957				75,046	93,838	270,841
TREATMENT TOTAL	\$ 8,030,964	\$0	\$197,223	\$2,036,732	\$8,192,822	\$11,644,017	\$30,101,758
TOTAL PREVENTION & TREATMENT	\$10,533,486	\$331,734	\$197,223	\$3,118,375	\$8,192,822	\$11,644,017	\$34,017,657

# Lakeshore Regional Entity FY 2020 SUD Budget Amendment 1

Allegan County Allegan County Community Mental Health Total  318,000  361,000  255,711  - 105,289	Prevention	Initial FY20 Allocation	FY20 Amendment 1	N 10 1	256 11	65.4			
Megan County Community Memial Health   18,000   36,1000   255,711   -	Prevention	Allocation	Amenument 1	Block Grants	PFS II	SDA	PA2	Medicaid	Healthy Michigan
Teal	Allegan County								
March County			•		-	-		-	-
Abor Circle 117,000 195,934 174,848 - 71,050 - 1	Total	318,000	361,000	255,711	-	-	105,289	-	-
Cherry Health   172,000   197,458   33,459	Kent County								
Family Outrech  Family Christoph  Family Christo					-	-	•	-	-
Rent County Health Department	'	•	•		-	-	-	-	-
Network 180	•				-	-	-	-	-
Pine Net Christian NH			•		-	-		-	-
Method   13,000					-	-	54,202	-	-
Total 1,108,280 1,448,218 955,449 - 482,769 - 482,769 - 1  Lake County  District Health Department #10 10,000 10,000 7,613 - 2,387 - 7  Total 10,000 10,000 7,613 - 2,387 - 7  Coeana County  District Health Department #10 154,420 177,420 44,861 103,411 - 29,148 - 7  Total 154,420 177,420 44,861 103,411 - 29,148 - 7  Total 154,420 177,420 44,861 103,411 - 29,148 - 7  Total 154,420 154,420 177,420 44,861 103,411 - 29,148 - 7  Total 154,420 154,420 177,420 104,861 103,411 - 23,757 - 7  Total 154,920 154,920 27,752 103,411 - 23,757 - 7  Total 154,920 154,920 27,752 103,411 - 23,757 - 7  Total 154,920 154,920 27,752 103,411 - 23,757 - 7  Total 154,920 154,920 27,752 103,411 - 23,757 - 7  Total 154,920 154,920 27,752 103,411 - 23,757 - 7  Total 154,920 154,920 27,752 103,411 - 23,757 - 7  Total 154,920 154,920 27,752 103,411 - 23,757 - 7  Total 154,920 154,920 27,752 103,411 - 23,757 - 7  Total 154,920 154,920 27,752 103,411 - 23,757 - 7  Total 154,920 154,920 27,752 103,411 - 115,633 - 7  Total 154,920 154,920 31,931 - 9,911 - 24,818 - 7  Total 154,920 154,920 31,931 - 9,911 - 24,818 - 7  Total 154,920 154,			•			-	69 034		
District Health Department #10   10,000   10,000   7,613   - 2,387   - 1   Total					-	-		-	-
District Health Department #10   10,000   10,000   7,613   - 2,387   - 1   Total	Laka County								
Oceana Country		10.000	10.000	7 612			2 207		
Decide County   District Health Department #10									
District Health Department #10	Total	10,000	10,000	7,013			2,367		
Mason County		454.400	477 405	44.004	102 411		20.115		
Mason County   District Health Department #10   154,920   154,920   27,752   103,411   - 23,757	<del>-</del>					-		-	-
District Health Department #10   154,920   154,920   27,752   103,411   - 23,757     -   -	IOTAI	154,420	1//,420	44,861	103,411	-	29,148	-	-
Total	Mason County								
Muskegon County Arbor Circle Muskegon Co (formerly Pathways) Public Health Muskegon County 410,000 410	District Health Department #10	•				-		-	-
Arbor Circle Muskegon County Mercy Health Muskegon County  S58,420 S69,500 S50,456 S58,420 S69,500 S50,456 S50,411 S50,4	Total	154,920	154,920	27,752	103,411	-	23,757	-	-
Public Health Muskegon County Mercy Health 142,920 154,000 319,185 - 9,911 - 24,818 - 10tal 155,8420 1569,500 150,456 103,411 - 115,633 - 10tal 0ttawa County Arbor Circle Ottawa Co (formerly Pathways) 335,000 335,000 335,000 116,823 - 0ttawa County CMH (Oplate) via PA2 51,000 51,000 70,000 16,517 - 53,483 - 10tawa County Department of Public Health 70,000 70,000 16,517 - 53,483 - 10tawa County Pathways) 114,200 154,000	Muskegon County								
Mercy Health   142,920   154,000   31,271   97,911   - 24,818	Arbor Circle Muskegon Co (formerly Pathways)	5,500	5,500	-	5,500	-			
Total	Public Health Muskegon County	410,000	410,000	319,185	-	-	90,815	-	-
Ottawa County	——————————————————————————————————————					-		-	-
Arbor Circle Ottawa Co (formerly Pathways) 335,000 335,000 51,000	Total	558,420	569,500	350,456	103,411	-	115,633	-	-
Ottawa County CMH (Opiate) via PA2         51,000         51,000         51,000         70,000         70,000         16,517         -         53,483         -         -           Total         456,000         456,000         133,340         -         -         322,660         -         -           LRE Regional Projects (TaikScorner, Trainings, Conference, Tech. Assistance, Family Meals Month)         114,200         369,813         355,813         14,000         -         -         -         -           LRE Problem Gambling Grant         -         154,290         154,290         - <td>Ottawa County</td> <td></td> <td></td> <td></td> <td></td> <td></td> <td></td> <td></td> <td></td>	Ottawa County								
Ottawa County Department of Public Health Total         70,000         70,000         16,517         -         53,483         -         -           Total         456,000         456,000         133,340         -         -         322,660         -         -           LRE Regional Projects (TaikSooner, Trainings, Conference, Tech. Assistance, Family Meals Month)         114,200         369,813         355,813         14,000         -         -         -         -           LRE Problem Gambling Grant         -         154,290         154,290         -	Arbor Circle Ottawa Co (formerly Pathways)	335,000	335,000	116,823	-	-	218,177	-	-
Total 456,000 456,000 133,340 - 322,660		-							
LRE Regional Projects (Talksooner, Trainings, Conference, Tech. Assistance, Family Meals Month)   LRE Problem Gambling Grant   - 154,290   154,290   75,000   75,000   Total   114,200   599,103   585,103   14,000     -   -   -   -   -   -   -			· · · · · · · · · · · · · · · · · · ·		-	-		-	-
Conference, Tech. Assistance, Family Meals Month    Conference, Family Month    Conference	Total	456,000	456,000	133,340	-	-	322,660	-	-
LRE Problem Gambling Grant	=	114,200	369,813	355,813	14,000	-	-	-	
Description   Company			154 200	154 200					
Total 114,200 599,103 585,103 14,000	_	-							
Treatment	<del>-</del>	114,200			14,000	-	-	-	-
Treatment    138,888   139,738   132,237   7,501   -   -   -   -   -   -   -   -   -									
Overall Prevention Total         3,013,128         3,915,899         2,502,522         331,734         - 1,081,643         -         -           Treatment         Initial FY20 Allocation         FY20 Amendment 1 Block Grants         PFS II         SDA         PA2         Medicaid         Healthy Michigan           Allegan County CMH         1,748,475         2,583,114         1,010,102         -         13,744         85,359         633,911         839,99           Healthwest         4,463,280         5,844,354         1,294,114         -         27,526         314,784         1,751,115         2,456,81           Network 180         11,534,159         14,309,142         3,424,427         -         115,669         1,288,849         3,946,480         5,533,71           Ottawa County CMH         3,023,324         4,010,170         1,440,928         -         25,597         257,174         888,275         1,398,19           West Michigan CMH (Lake, Mason Oceana)         1,660,253         2,366,871         759,436         -         14,687         90,566         618,154         884,02           LRE Staffing         270,841         270,841         101,957         -         -         -         -         75,046         93,83           Be	_					-	-	-	-
Treatment         Initial FY20 Allocation         FY20 Amendment 1         Block Grants         PFS II         SDA         PA2         Medicaid         Healthy Michigan           Allegan County CMH         1,748,475         2,583,114         1,010,102         -         13,744         85,359         633,911         839,99           Healthwest         4,463,280         5,844,354         1,294,114         -         27,526         314,784         1,751,115         2,456,81           Network 180         11,534,159         14,309,142         3,424,427         -         115,669         1,288,849         3,946,480         5,533,71           Ottawa County CMH         3,023,324         4,010,170         1,440,928         -         25,597         257,174         888,275         1,398,19           West Michigan CMH (Lake, Mason Oceana)         1,660,253         2,366,871         759,436         -         14,687         90,566         618,154         884,02           LRE Staffing         270,841         270,841         101,957         -         -         -         75,046         93,83           Beacon (SUD)         -         717,266         -         -         -         -         279,841         437,42           Overall Treatment To	Total	138,888	139,738	132,237	7,501	-	-	-	-
Treatment         Initial FY20 Allocation         FY20 Amendment 1         Block Grants         PFS II         SDA         PA2         Medicaid         Healthy Michigan           Allegan County CMH         1,748,475         2,583,114         1,010,102         -         13,744         85,359         633,911         839,99           Healthwest         4,463,280         5,844,354         1,294,114         -         27,526         314,784         1,751,115         2,456,81           Network 180         11,534,159         14,309,142         3,424,427         -         115,669         1,288,849         3,946,480         5,533,71           Ottawa County CMH         3,023,324         4,010,170         1,440,928         -         25,597         257,174         888,275         1,398,19           West Michigan CMH (Lake, Mason Oceana)         1,660,253         2,366,871         759,436         -         14,687         90,566         618,154         884,02           LRE Staffing         270,841         270,841         101,957         -         -         -         75,046         93,83           Beacon (SUD)         -         717,266         -         -         -         -         279,841         437,42           Overall Treatment To									
Treatment         Allocation         Amendment 1         Block Grants         PFS II         SDA         PA2         Medicaid         Healthy Michigan           Allegan County CMH         1,748,475         2,583,114         1,010,102         -         13,744         85,359         633,911         839,99           Healthwest         4,463,280         5,844,354         1,294,114         -         27,526         314,784         1,751,115         2,456,81           Network 180         11,534,159         14,309,142         3,424,427         -         115,669         1,288,849         3,946,480         5,533,71           Ottawa County CMH         3,023,324         4,010,170         1,440,928         -         25,597         257,174         888,275         1,398,19           West Michigan CMH (Lake, Mason Oceana)         1,660,253         2,366,871         759,436         -         14,687         90,566         618,154         884,02           LRE Staffing         270,841         270,841         101,957         -         -         -         75,046         93,83           Beacon (SUD)         -         717,266         -         -         -         -         279,841         437,42           Overall Treatment Total         <	Overall Prevention Total	3,013,128	3,915,899	2,502,522	331,734	-	1,081,643	-	-
Treatment         Allocation         Amendment 1         Block Grants         PFS II         SDA         PA2         Medicaid         Healthy Michigan           Allegan County CMH         1,748,475         2,583,114         1,010,102         -         13,744         85,359         633,911         839,99           Healthwest         4,463,280         5,844,354         1,294,114         -         27,526         314,784         1,751,115         2,456,81           Network 180         11,534,159         14,309,142         3,424,427         -         115,669         1,288,849         3,946,480         5,533,71           Ottawa County CMH         3,023,324         4,010,170         1,440,928         -         25,597         257,174         888,275         1,398,19           West Michigan CMH (Lake, Mason Oceana)         1,660,253         2,366,871         759,436         -         14,687         90,566         618,154         884,02           LRE Staffing         270,841         270,841         101,957         -         -         -         75,046         93,83           Beacon (SUD)         -         717,266         -         -         -         -         279,841         437,42           Overall Treatment Total         <		Initial FY20	FY20						
Healthwest       4,463,280       5,844,354       1,294,114       -       27,526       314,784       1,751,115       2,456,81         Network 180       11,534,159       14,309,142       3,424,427       -       115,669       1,288,849       3,946,480       5,533,71         Ottawa County CMH       3,023,324       4,010,170       1,440,928       -       25,597       257,174       888,275       1,398,19         West Michigan CMH (Lake, Mason Oceana)       1,660,253       2,366,871       759,436       -       14,687       90,566       618,154       884,02         LRE Staffing       270,841       270,841       101,957       -       -       -       75,046       93,83         Beacon (SUD)       -       717,266       -       -       -       -       279,841       437,42         Overall Treatment Total       22,700,332       30,101,758       8,030,964       -       197,223       2,036,732       8,192,822       11,644,017	<u>Treatment</u>			Block Grants	PFS II	SDA	PA2	Medicaid	Healthy Michigan
Healthwest         4,463,280         5,844,354         1,294,114         -         27,526         314,784         1,751,115         2,456,81           Network 180         11,534,159         14,309,142         3,424,427         -         115,669         1,288,849         3,946,480         5,533,71           Ottawa County CMH         3,023,324         4,010,170         1,440,928         -         25,597         257,174         888,275         1,398,19           West Michigan CMH (Lake, Mason Oceana)         1,660,253         2,366,871         759,436         -         14,687         90,566         618,154         884,02           LRE Staffing         270,841         270,841         101,957         -         -         -         75,046         93,83           Beacon (SUD)         -         717,266         -         -         -         -         279,841         437,42           Overall Treatment Total         22,700,332         30,101,758         8,030,964         -         197,223         2,036,732         8,192,822         11,644,017									
Network 180         11,534,159         14,309,142         3,424,427         -         115,669         1,288,849         3,946,480         5,533,71           Ottawa County CMH         3,023,324         4,010,170         1,440,928         -         25,597         257,174         888,275         1,398,19           West Michigan CMH (Lake, Mason Oceana)         1,660,253         2,366,871         759,436         -         14,687         90,566         618,154         884,02           LRE Staffing         270,841         270,841         101,957         -         -         -         75,046         93,83           Beacon (SUD)         -         717,266         -         -         -         -         279,841         437,42           Overall Treatment Total         22,700,332         30,101,758         8,030,964         -         197,223         2,036,732         8,192,822         11,644,017					-				
Ottawa County CMH       3,023,324       4,010,170       1,440,928       -       25,597       257,174       888,275       1,398,199         West Michigan CMH (Lake, Mason Oceana)       1,660,253       2,366,871       759,436       -       14,687       90,566       618,154       884,020         LRE Staffing       270,841       270,841       101,957       -       -       -       75,046       93,83         Beacon (SUD)       -       717,266       -       -       -       -       279,841       437,42         Overall Treatment Total       22,700,332       30,101,758       8,030,964       -       197,223       2,036,732       8,192,822       11,644,017					-		•		
West Michigan CMH (Lake, Mason Oceana)       1,660,253       2,366,871       759,436       -       14,687       90,566       618,154       884,020         LRE Staffing       270,841       270,841       101,957       -       -       -       75,046       93,83         Beacon (SUD)       -       717,266       -       -       -       -       279,841       437,42         Overall Treatment Total       22,700,332       30,101,758       8,030,964       -       197,223       2,036,732       8,192,822       11,644,017					-				
LRE Staffing     270,841     270,841     101,957     -     -     -     75,046     93,83       Beacon (SUD)     -     717,266     -     -     -     -     279,841     437,42       Overall Treatment Total     22,700,332     30,101,758     8,030,964     -     197,223     2,036,732     8,192,822     11,644,017	•				-				
Beacon (SUD) - 717,266 279,841 437,42 Overall Treatment Total 22,700,332 30,101,758 8,030,964 - 197,223 2,036,732 8,192,822 11,644,017					-	-+,007	-		93,838
Overall Treatment Total 22,700,332 30,101,758 8,030,964 - 197,223 2,036,732 8,192,822 11,644,017	•				-	-	-		437,425
SUD Total Prevention + Treatment: 25,713,460 34,017,657 10,533,486 331,734 197,223 3,118,375 8,192,822 11,644,017		22,700,332		8,030,964	-	197,223	2,036,732		11,644,017
SUD Total Prevention + Treatment: 25,713,460 34,017,657 10,533,486 331,734 197,223 3,118,375 8,192,822 11,644,017									
	SUD Total Prevention + Treatment:	25,713,460	34,017,657	10,533,486	331,734	197,223	3,118,375	8,192,822	11,644,017



# Lakeshore Regional Entity Substance Use Disorder Oversight Policy Board 1/1/2020

Seat	County	Member	Contact Information	Te	rm Notes
	-		4169 Hickory Street		
			Dorr, Michigan 49323	Appoint:	5/2016
1	ALLEGAN	Mark DeYoung	(616) 681-9413 – home/business	Reappoint:	
		Commissioner	(616) 318-9612 – cell	Expire:	12/2020
			mdeyoung@allegancounty.org		•
			344 W 35th Street	Appoint:	10/1/2014
		James Storey	Holland, MI 49423	Reappoint:	
2	ALLEGAN	Commissioner	(616) 848-9767	Reappoint:	
			jstorey@allegancounty.org	Expire:	12/2020
			1137 Kalamazoo SE	i i	•
			Grand Rapids, MI 49507	Appoint:	10/2016
3	KENT	Shelly Cole-Mickens	(616) 634-1972 – work	Reappoint:	•
			(616) 634-1972 – cell	Expire:	12/31/2021
			shelliec123@yahoo.com		,,
			1517 Forrester St SE		
			Grand Rapids, MI 49508	Appoint:	10/2014
4	KENT	Bryan McKissack	(616) 520-5972 – work	Reappoint:	
			bbrykiss@gmail.com	Expire:	12/2020
		ENT Molly Reid	4943 Stony Creek Ave NW		
	KENT		Comstock Park, MI 49321		
			616.784.5640 – home	Appoint:	1/1/2019
5			616.446.6040 - cell	Reappoint:	
			616.837.6930 - work	Expire:	12/31/2022
			Email: mreid1222@aol.com		
			865 Anita Ave. NW		
			Grand Rapids, MI 49534		
			H – 616.453.8240	Appoint:	1/1/2019
6	KENT	NT Sarah Sobel	W – 616.588.2732	Expire:	12/31/2021
			Cell: 616.283.6281		,,
			Email: sarahmsobel@gmail.com		
			3967 Edgewood	Appoint:	1/1/2019
7	KENT	Stan Ponstein	Grandville, MI 49418	Reappoint:	
-			Email: siponstein@gmail.com	Expire:	12/31/2022
			9341 Laubach		,,
		Tom Antor	Sparta MI 49345	Appoint:	1/1/2020
8	KENT	Commissioner	1 .	Expire:	12/31/2022
		Commissioner	Cell: 616.690.3121	Expire.	14/31/4044
			Email: tom.antor@kentcountymi.gov		
			233 Centennial Ave		10/0011
		Patrick Sweeney	Grand Rapids, MI 49504	Appoint:	10/2014
9	KENT	Chair	(989) 854-2444 – cell	Reappoint:	
			(616) 233-5262 – work	Expire:	12/2020
			psweeney@rhoadesmckee.com		

10	LAKE	Dawn Martin Commissioner	4851 E. 3 ½ Mile Luther, MI 49656 (231) 760-1446 <u>District4dm@co.lake.mi.us</u>	Appoint: Expire:	1/2020 12/2020
11	MASON	Rebecca Lange	Ludington, MI 49431 (231) 425-4325 – home (231) 852-0744 – cell beckylange80@hotmail.com	Appoint: Reappoint: Expire:	10/1/2014 12/2017 12/2020
12	MUSKEGON	Kate Kesteloot Scarbrough	Mediation & Restorative Services 27 E. Clay Ave Muskegon, MI 49442 (231) 727-6001 – work kkscarbrough@mediatewestmichigan.com	Appoint: Expire:	12/2017 12/2020
13	MUSKEGON	Marcia Hovey- Wright Commissioner	3430 Pigeon Hill Court, Muskegon 49441 (231) 740-8492 hoveywrightma@muskegoncounty.net	Appoint: Expire:	12/2019 12/2020
14	OCEANA	Andrew Sebolt Commissioner Secretary	4124 E Hazel Rd Hart, Mi 49420 (231) 923-6881 – cell andysebolt@yahoo.com	Appoint: Re-appt: Expire:	12/2017 1/1/2020 12/2022
15	OTTAWA	David Parnin	14466 Brigham Drive Grand Haven, MI 49417 (231) 206-3834 drparnin@msn.com	Appoint: Expire:	12/1/2017 12/2020
16	OTTAWA	Al Dannenberg Commissioner	525 William Zeeland, MI 49464 (616) 403-0379 ald@fivestarlakeshore.com adannenberg@miottwa.org	Appoint: Reappoint: Expire:	10/2014 12/2017 12/2020
17	OTTAWA	Richard Kanten	3112 Beech Forest Street Hudsonville, MI 49426 (616) 669-0863 richardkanten1953@gmail.com	Appoint: Reappoint: Expire:	10/2014 12/2017 12/2020



### **SPECIAL PROJECT APPLICATION FOR PA2 FUNDS**

DATE: 2/20/2020

PROVIDER NAME: HealthWest CURRENT PROVIDER: ● YES ○ NO

PROGRAM TITLE: MAT Clinic

CONTACT PERSON: Pamela Beane

CONTACT EMAIL: pam.beane@healthwest.net

PROVIDER ADDRESS: 376 E Apple Ave

#### SERVICE TYPE

• Assessment O Level III.1 (low intensity)

• Individual Therapy O Level III.3 (moderate to high intensity)

• Group Therapy

O Level III.5 (significant/complex

O Family Therapy intensity)

Medication Assisted Treatment
 Didactic Groups

O Residential Detox

• Prevention/Other: case management
• Prevention/Other: case management

#### PROGRAM DESCRIPTION

#### I. Describe the situation you intend to address: Problem Statement: describe There is not adequate capacity to meet the requests of individuals the problem that your activities requesting / needing Suboxone and Vivatrol. We currently have are designed to improve. waiting lists with every MAT provider in the county. Describe the conditions that Lack of adequate Medicaid funding to expand despite willingness of contribute to the identified providers to meet the growing need problem (List the data sources Sudden closure of MFC and the need to absorb their MAT *if applicable)* patients Expansion of the Muskegon County Jail MAT program and the need to have an aftercare plan for those who receive it Describe the program's target The target population are individuals who are assessed to have an population. Be sure to identify Opioid Use Disorder, and who are willing to participate in an OP if you are targeting any program which encompasses MAT as well as a therapeutic team to specialty or priority population.



	assist with recovery.
Describe why your agency is best fit to provide this service?	Healthwest has a continuum of care which includes an Integrated Health Clinic, access to psychiatry, as well as a solid history of providing Medication Assisted Treatment and substance use treatment. We are a CCBHC clinic and we have our substance use treatment license through the State of Michigan .

II. Describe what you will do to address the situation:				
Describe the program's activities (what are you going to do?):	We have a Physicians Assistant who will provide MAT one day per week in our clinic. We want to staff this with a full time therapist and a full time case manager. The case manager can support the team in providing monitoring and linking to needed services.			
Describe the expected frequency of the activity(ies) and how you determined this.	The State defines a minimum standard of therapy occurring once a week for individuals initiated on Suboxone. The prescriber also must see one time per week until the individual is on a stable dose of the Medication.			
Describe the number of persons in the target population you expect to serve during each activity event	We will be receiving approximately 20 patients, perhaps more from Muskegon Family Care. The clinic will be able to take up to 50 individuals total.			

III. Explain the necessary costs for your program (provide narrative to support the resources identified that require money).

1 FTE MASTERS LEVEL THERAPIST- 85,000

1 FTE CASE MANAGER /OR COACH- 68,404

.25 Physicians Assistant -27,000

Total: 180,404

# IV. Describe the goals you have established for the program. (do not have to be measurable) (ONLY FOR NEW PRORGRAMS TO POPULATE)

1. To expand Medication Assisted Treatment capacity in Muskegon County.



2.	To reduce the number of fatal overdoses by expanding capacity.
3.	To provide therapeutic services to support individuals in their recovery journey.
4.	Click or tap here to enter text.
5.	Click or tap here to enter text.



# PERFORMANCE MONITORING (ONLY FOR NEW PROGRAMS TO POPULATE)

ident		easure your program's success at meeting its goals. (Please that make sense for your proposed program. Not all measurement ust be measured.
	Process:  Describe (in specifically measurable terms) what	1. The program will strive to engage its participants and therefore have no higher than a 18% drop out rate.
Outcomes	you hope to achieve during this grant period. These process indicators should measure such things as "how many?" "how often?" etc. Include benchmark or threshold for measurement as well as expected achievement date.	2. Each participant will receive at least one scheduled appointment a week for treatment, either individual or groups for the first three months.
		3. 90% of its participants will not be involved in a repeat offense with law enforcement (if currently involved) or will not offend if currently not in the DOC system.
	Participant:  Describe (in specifically measurable terms) what outcomes participants in your program can reasonably expect to achieve as a result.  Include benchmark or threshold for measurement as well as expected achievement date.  Impact:  Describe the impact you expect the program will have upon your	1. 85% of participants will be able to manage their cravings and test negative for opiates within 90 days
		2. 75% will have clean drug screens after six months of treatment, and 95% will not show positive for opioids
		3. 80% will have some form of part or full time employment or training within one year of treatment.
		Reduce the number of Opioid overdoses in Muskegon     County, by providing more evidence based treatment for this disorder
	community, target population, and/or intervention practices. Impact measurement is	2. Reduce the community Suboxone wait list to zero.
	different from outcome measurement in that it is not consumer specific.	3. Click or tap here to enter text.



### Oversight Policy Board SUD Director's Report March 2020

- **1. TalkSooner Marketing Campaign:** Attached please find this year's marketing plan which will run in March and end in September.
- 2. Gambling Disorder: The LRE released a scholarship opportunity for treatment staff to attend the Gambling Disorder Symposium in March. In conjunction with this, an incentive is being offered to increase clinicians on the state's panel where they will receive referrals from the Michigan Gambling Hotline. Currently, we have five individuals that will receive the scholarship. Additionally, the LRE and KWB Strategies gambling disorder staff are presenting at the conference on our regional work.
- 3. Michigan Department of Corrections (MDOC): The LRE's contract was recently amended to include the MDOC language and priority population details. Regionally, an implementation plan is being developed at the SUD ROAT. Additionally, local meetings with MDOC staff, LRE, providers, and CMHSP staff have occurred and will continue to ensure a smooth transition. At this time, the state has not released an implementation plan. Note the start date is April 1, 2020.
- **4. Dr. Waller Training:** The LRE thru SOR funding has retained Dr. Corey Waller of HMA to provide trainings on MAT and stimulants to the region. In October, he presented to over 250 behavioral health and health care professionals in Muskegon County and to over 300 in Kent county in November. His last training is going to be held in Ludington April 22. A flyer is attached with all the details.
- **5. GAIN Update:** No formal update/contract adjustment from the department on the direction of this screening tool has been released.
- **6. SUD Legislation:** Attached please find the updated grid of SUD legislation for your reference.
- 7. LRE SUD Treatment Data: Attached please find the monthly Treatment data pulled from BHTeds.

#### ATTACHMENT 8

From: Paul Steiner

To: Stephanie VanDerKooi
Subject: Michigan Legislative Summary
Date: Monday, February 24, 2020 2:30:41 PM

**ALERT:** This email was received from a source outside of LRE. Please consider the risks before clicking any links or opening attachments.

Stephanie- Here are summaries for the 6 senate bills and 1 house bill. All six senate bills are being treated as a package so far. Hopefully this helps. I added some basic potential actions as well but will know more based on committee hearings tomorrow.

#### **State Legislation:**

SB 781 <a href="https://www.legislature.mi.gov/(S(lzzx3sbx4rog55ozubu4qqbi))/mileg.aspx?">https://www.legislature.mi.gov/(S(lzzx3sbx4rog55ozubu4qqbi))/mileg.aspx?</a>
<a href="page=getObject&objectName=2020-SB-0781">page=getObject&objectName=2020-SB-0781</a>

- Tax Act Amendments
- Defines an E-Liquid "consumable material"
- Defines Electronic Smoking Devices
- Changes Tobacco Product Definition to include "Consumable Material" Different tax rate 24% (wholesale rate is 32%)
- Money directed to the General Fund

SB 782 <a href="https://www.legislature.mi.gov/(S(lzzx3sbx4rog55ozubu4qqbi))/mileg.aspx?">https://www.legislature.mi.gov/(S(lzzx3sbx4rog55ozubu4qqbi))/mileg.aspx?</a>
<a href="page=getObject&objectName=2020-SB-0782">page=getObject&objectName=2020-SB-0782</a>

- Licensing vapor vendor only
- Fee \$25
- Renewed Annually

SB 783 <a href="https://www.legislature.mi.gov/(S(lzzx3sbx4rog55ozubu4qqbi))/mileg.aspx?">https://www.legislature.mi.gov/(S(lzzx3sbx4rog55ozubu4qqbi))/mileg.aspx?</a>
<a href="page=getObject&objectName=2020-SB-0783">page=getObject&objectName=2020-SB-0783</a>

- Provides multiple provision against marketing and advertising to kids
- Raises age to 21

SB 784 <a href="https://www.legislature.mi.gov/(S(lzzx3sbx4rog55ozubu4qqbi))/mileg.aspx?">https://www.legislature.mi.gov/(S(lzzx3sbx4rog55ozubu4qqbi))/mileg.aspx?</a>
<a href="page=getObject&objectName=2020-SB-0784">page=getObject&objectName=2020-SB-0784</a>

- Swaps out 18 to 21 for retail and internet sales
- Requires 3<sup>rd</sup> party ID Checks by scanning ID
- Must use Third Party Verification for Internet Sales

SB 785 <a href="https://www.legislature.mi.gov/(S(lzzx3sbx4rog55ozubu4qqbi))/mileg.aspx?">https://www.legislature.mi.gov/(S(lzzx3sbx4rog55ozubu4qqbi))/mileg.aspx?</a>
<a href="page=getObject&objectName=2020-SB-0785">page=getObject&objectName=2020-SB-0785</a>

• It amends the state penal code, makes minor changes like capitalizing the Postal Service. It retains allowing tobacco sales by mail and hefty fines for any person who mails tobacco products to someone who hasn't paid for them in advance (includes imprisonment, and crosses out 18 and inserts 21 in one area related to mail order of products.

SB 786 <a href="https://www.legislature.mi.gov/(S(lzzx3sbx4rog55ozubu4qqbi))/mileg.aspx?">https://www.legislature.mi.gov/(S(lzzx3sbx4rog55ozubu4qqbi))/mileg.aspx?</a>
<a href="page=getObject&objectName=2020-SB-0786">page=getObject&objectName=2020-SB-0786</a>

• Provides exemption for the Age of Majority Act to allow the raising of the age to 21

HR4039 <a href="http://www.legislature.mi.gov/(S(gnuxeq2kw3rxelupgskhdrin))/mileg.aspx?">http://www.legislature.mi.gov/(S(gnuxeq2kw3rxelupgskhdrin))/mileg.aspx?</a>
<a href="page=BillStatus&objectname=2019-HB-4039">page=BillStatus&objectname=2019-HB-4039</a>

- Raises the age of tobacco sales to 21
- Defines tobacco products to include ENDS
- Has not moved in committee since being introduced

Potential action will be to contact the sponsors and local representatives/senators to get amendments to these bills as they move through the legislature.

**Federal Legislation:** H.R. 2339 – Reversing the Youth Tobacco Epidemic Act of 2019. This is the federal legislation that addresses many key, critical issues around youth access to tobacco, including banning flavored tobacco. Michigan Representatives co-sponsoring are: Talib, Stevens, Dingell, Kildee, Lawrence, Slotkin and Levin.

This is expected to be voted on this week so potential actions after your board meeting would be primarily to thank the above representatives if any board members are in their districts. If Senate takes it up to contact Stabenow and Peters to voice support.

Paul Steiner

**Executive Director** 

Tobacco Free Michigan

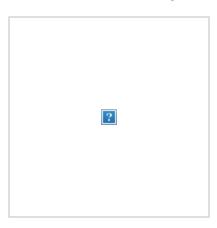
P.O. Box 10231

# Lansing, MI 48901

EMAIL: TFM@tobaccofreemichigan.org

NEW CELL: (517) 974-1951

WEB: www.tobaccofreemichigan.org



Legislative Update February 2020. This document contains a brief summary and status of bills in House and Senate that pertain to the work of substance abuse prevention in Michigan.

	BILLS PERTAINING TO TOBACCO/E-CIGARETTES				
Priority	BILL#	SUMMARY	SPONSOR(s)	STATUS/ACTION DATE	
	HB 5370	This bill amends 1978 PA 368, "The public health code" by prohibiting smoking in buildings used for senior housing.	Abdullah Hammoud (D)	Introduced and referred to Committee on Regulatory Reform on 1/21/2020.	
	SB 781	Tax Act Amendments; Defines an E-Liquid "consumable material"; Defines Electronic Smoking Devices; Changes Tobacco Product Definition to include "Consumable Material" Different tax rate 24% (wholesale rate is 32%); Money directed to the General Fund	Jim Ananach (D)	Introduced and referred to Committee on Regulatory Reform on 2/5/2020	
	SB 782	Licensing vapor vendor only; Fee \$25; Renewed Annually	Marshall Bullock (D)	Introduced and referred to Committee on Regulatory Reform on 2/5/2020	
	SB 783	Provides multiple provision against marketing and advertising to kids; Raises age to 2	Jim Runestad (R)	Introduced and referred to Committee on Regulatory Reform on 2/5/2020	
	SB 784	Swaps out 18 to 21 for retail and internet sales; Requires 3 <sup>rd</sup> party ID Checks by scanning ID; Must use Third Party Verification for Internet Sales	Lana Thies (R)	Introduced and referred to Committee on Regulatory Reform on 2/5/2020	
	SB 785	It amends the state penal code, makes minor changes like capitalizing the Postal Service. It retains allowing tobacco sales by mail and hefty fines for any person who mails tobacco products to someone who hasn't paid for them in advance (includes imprisonment, and crosses out 18 and inserts 21 in one area related to mail order of products.	Dale Zorn (R)	Introduced and referred to Committee on Regulatory Reform on 2/5/2020	
	SB 785	Provides exemption for the Age of Majority Act to allow the raising of the age to 21	Paul Wajno (D)	Introduced and referred to Committee on Regulatory Reform on 2/5/2020	
	HB 4039	Provides exemption for the Age of Majority Act to allow the raising of the age to 21.	Tommy Brann (R) Jon Hoadley (D) Hank Vaupel (R) Terry Sabo (D) Julie Calley (R) Robert Wittenberg (D) Kristy Pagan (D)	Introduced and referred to Committee on Regulatory Reform on 1/15/2019	

	BILLS PERTAINING TO PRESCRIPTION MEDICATIONS AND MONITORING/HEROIN/OPIOIDS			
Priority	BILL#	SUMMARY	SPONSOR(s)	STATUS/ACTION DATE

Rev. 02/2020 Page 1 of 7

	BILLS PERTAINING TO MARIHUANA			
Priority	BILL#	SUMMARY	SPONSOR	ACTION DATE

	BILLS PERTAINING TO METHAMPHETAMINE/PRE-CURSORS			
Priority	BILL#	SUMMARY	SPONSOR(s)	STATUS/ACTION DATE

	BILLS PERTAINING TO ALCOHOL/UNDERAGE DRINKING				
Priority	BILL#	SUMMARY	SPONSOR(s)	STATUS/ACTION DATE	
	HB 5342	This bill amends 1998 PA 58, "Michigan liquor control code of 1998" and clarifies electronic advertising guidelines.	Pauline Wendzel (R)	Introduced and referred to Committee on Regulatory Reform on 1/16/2020.	
	HB 5343	This bill amends 1998 PA 58, "Michigan liquor control code of 1998" and allows for microbrewers to deliver beer to retailers if certain conditions are met.	Pauline Wendzel (R)	Introduced and referred to Committee on Regulatory Reform on 1/16/2020.	
	HB 5347	This bill amends 1998 PA 58, "Michigan liquor control code of 1998" and establishes new guidelines for organizations applying for licenses to conduct a beer festival. Two or more day festivals will be considered one event. Samples meant to showcase beer may be given for free.	Alex Garza (D)	Introduced and referred to Committee on Regulatory Reform on 1/16/2020.	
	SB 0711	This bill amends 1998 PA 58, "Michigan liquor control code of 1998" and allows for issuance of a limited production manufacturer license and determines initial and renewal license fees.	Jon Bumstead (R)	Introduced and referred to Committee on Regulatory Reform on 1/9/2020 and referred to Committee of the Whole on 1/22/2019.	

Rev. 02/2020 Page 2 of 7

	BILLS PERTAINING TO SUD FUNDING/MISC			
Priority	BILL#	SUMMARY	SPONSOR(s)	STATUS/ACTION DATE

<sup>\*</sup>The Michigan Licensing and Regulatory Affairs posted an advisory bulletin on May 11<sup>th</sup>, 2018 to clarify that CBD oil is categorized as marihuana and falls under the Michigan Medical Marihuana Act/Medical Marihuana Facilities Licensing Act.

Rev. 02/2020 Page 3 of 7

	MISCELLANEOUS BILLS			
Priority	BILL#	SUMMARY	SPONSOR(s)	STATUS/ACTION DATE

# **FEDERAL BILLS**

Priority	BILL#	SUMMARY	SPONSOR	
	S. 2074	The Mainstreaming Addiction Treatment Act is a bipartisan bill that would allow doctors and physicians to prescribe buprenorphine for addiction without the DEA waiver, as is currently allowed for pain relief.	Sen. Maggie Hassan (D- NH)	Introduced on July 10, 2019.
	S. 2032	This bill would expand research on the cannabidiol and marihuana including for development of FDA-approved drugs using cannabidiol and marihuana.	Dianne Feinstein Sponsor. Senior Senator for California Democrat. Cramer, Kevin [R-ND];	Introduced on Jun 27, 2019
			Durbin, Richard [D-IL]; Ernst, Joni [R-IA]; Grassley, Charles "Chuck" [R-IA]; Kaine, Timothy "Tim" [D-VA]; Klobuchar, Amy [D-MN]; Schatz, Brian [D-HI];	
	H.R. 2698	To provide grants to State, local, territorial, and tribal law enforcement agencies to obtain behavioral	Tillis, Thom [R-NC]; Alexander, Lamar [R-TN] Kendra Horn	Introduced on May 14, 2019
		health crisis response training for law enforcement officers.	Sponsor. Representative for Oklahoma's 5th congressional district. Democrat.	

Rev. 02/2020 Page 4 of 7

	S. 1365 S. 1258	A bill to provide emergency assistance to States, territories, Tribal nations, and local areas affected by the opioid epidemic and to make financial assistance available to States, territories, Tribal nations, local areas, and public or private nonprofit entities to provide for the development, organization, coordination, and operation of more effective and cost efficient systems for the delivery of essential services to individuals with substance use disorder and their families.  The Tobacco to 21 Act would set a national minimum tobacco purchasing age of 21. This would apply to all tobacco products, including vaping and e-cigarettes.	Elizabeth Warren Sponsor. Senior Senator for Massachusetts. Democrat.  Brian Schatz Sponsor. Senior Senator for Hawaii Democrat.	Introduced on May 8, 2019  Introduced on Apr 30, 2019
Not ranked	S. 3032	The "Strengthening the Tenth Amendment Through Entrusting States (STATES) Act" amends the "Controlled Substances Act" to allow states to create their own laws and regulations concerning marihuana and redefines marihuana to exclude industrial hemp. This bill states that marijuana operations must employ people 18 and older, cannot endanger human life, cannot be sold/distributed at rest areas/truck stops. Under this bill, Marijuana cannot be sold to persons under the age of 21, except for medical reasons.	Elizabeth Warren (D) Cory Gardner (R) Paul Rand (R) Catherine Cortez Masto (D) Lisa Murkowski (R) Cory Booker (D) Dan Sullivan (R) Michael Bennet (D)	4/4/2019 - reintroduced in the 116th Congress in both the House and the Senate  6/7/18 – Introduced and referred to the Committee on the Judiciary  Bill: https://www.congress.gov/bill/115th-congress/senate-bill/3032?q=%7B%22search%22%3A%5B%22Streng thening+the+5+Tenth+Amendment+Through+Entru sting+States+Act%5C%22%5C%22%22%5D%7D&r=1  One Page Explanation: https://www.warren.senate.gov/imo/media/doc/STATES%20Act%20One%20Pager.pdf
	H.R. 1587	The Marijuana Data Collection Act would direct the Secretary of Health and Human Services to enter into a 10-year arrangement with the National Academy of Sciences to conduct and update biennially a study on the effects of State legalized marijuana programs, and for other purposes.	Tulsi Gabbard Sponsor. Representative for Hawaii's 2nd congressional district. Democrat.	Introduced on Mar 7, 2019

Rev. 02/2020 Page 5 of 7

H.R. 1109	This bill would amend the Public Health Service Act to revise and extend projects relating to children and to provide access to school-based comprehensive mental health programs.	Grace Napolitano	Introduced on Feb 8, 2019
		Sponsor. Representative	
		for California's 32nd	
		congressional district.	
		Democrat.	
H.R. 712	To direct the Secretary of Veterans Affairs to carry out a clinical trial of the effects of cannabis on	Luis Correa Sponsor.	Introduced on Jan 23, 2019
	certain health outcomes of adults with chronic pain and post-traumatic stress disorder, and for other	Representative for	
	purposes.	California's 46th	
		congressional district.	
		Democrat.	

#### International:

Canadian congress passed the 'Cannabis Act' on Tuesday, June 19<sup>th</sup>, 2018. This bill allows for the carry, use, growth, and preparation/consumption of marijuana for personal use. The commercial sale of marijuana will come from province, territory, or federally licensed producers, and cannot be sold in the same location as tobacco or alcohol. Minimum age of consumption has been set at 18 years. Canada has also created changes to their driving while impaired laws to address marijuana legalization.

#### **Additional Information:**

Congress negotiated a deal that would raise discretionary spending caps by upwards of \$300 billion over two years. Included in this deal is increased funding for non defense discretionary priorities.

This bipartisan budget agreement dedicates funding to address the opioid and mental health crisis by \$6 billion dollars over the next two years. \$3 billion for FY18 and \$3 billion for FY19 is appropriated to combat the substance abuse epidemic, including enhanced state grants (with additional assistance for those states with the highest mortality rates and tribes), public prevention programs, and law enforcement activities related to substance abuse and mental health programs to address the opioid epidemic. Additionally, the National Institutes of Health (NIH) was appropriated \$1 billion for FY18 and \$1 billion for FY19 to support additional scientific research.

Rev. 02/2020 Page 6 of 7

Rev. 02/2020 Page 7 of 7

# TalkSooner.org

## **APPROVED 2020 PUBLIC RELATIONS TACTICS**

2-18-20

# March/April

## Grand Rapids Children's Museum (GRCM)/Consumer Engagement

- Spring Break for GRPS, Allegan schools April 3-14.
- Aligns with National Drug & Alcohol Facts Week (NDAFW) March 30-April 5
- SPR (Karen Kirchenbauer and Patricia Minaya, in branded TS attire) provide on-site consumer engagement; 4 hours during week of March 30-April 5, and 4 hours during April 3-14.



- Provide any swag/give-aways/materials, wallet cards, demo on phone, ipads
- o Table near "to the Rescue" first responder renovated area on second floor.
- NO GRCM charges/community service/value to GRCM attendees
- o Supplement with Geo-Fencing Campaign (see below)

# Geo-Fencing/Geotargeted Campaign - March 16 - April 30

- Attendees in/around GRCM, and other Museums (Fennville, Ludington)
- Possible neighborhoods/areas/regions in Metro GR
- Include Display/Google (zip code /radius) & Social ads - TS to provide creative assets
- Consider as pilot to possible repeat in Aug Sept.



# May (National Older Americans Month)

### CHANNEL 13/ON YOUR SIDE/WZZM:

- Create "grandparents" type Public Service Announcement message featuring one or more of its lead Morning Show talent (asked for Kamady Rudd, new Mom, her parents are first-time grandparents/live out of town, so Skype), Angela Cunningham, Mom to 9-year-old son, longtime champion of Talksooner/
- Channel 13 would create the PSA and air during a specific time frame that aligns with lower budget.
- Station's reach is strong in Kent and Muskegon counties, some Ottawa and some Allegan.
- Would air during May National Older Americans Month

## June - Mid Aug.

## WWMT/Channel 3 - ADDICTED Michigan alignment

prevention, outreach to diverse audiences.

\* Air spot during the 6p news on Wednesday and 8a news on Sunday, which is when the Addicted MI segments air. WWMT would do "its best" to air close to when Addicted Michigan segment airs, but it would definitely be during one of the news breaks.



6p News: (Audience 18+ = 30.8k) 8a News Sunday (Audience 18+ = 15.2k)

11 weeks on Sunday + 12 weeks on Wednesday

• TBD - Creation of Spot - TS produced with "local" face or Station which may increase fee.

# July - Dec., 2020+

## Mercy Health Partners:

 Expand the campaign to 90 physician, pediatrician and Urgent Care locations within the Mercy Health footprint (aligns with LRE footprint with the exception of Allegan County).



- Extend the campaign beyond the "back to school" window keep materials displayed as long as possible/display quality remains intact
- Extend TS collateral materials to include 11x 17 posters (display on backs of exam doors) table tents for use in lobbies/common areas, and tear-off pads for exam rooms- like a "prescription-style" 4.25 x 5.5" or 4" x 8" note pad for physician/staff to give to parents. TOTAL ACCESS OF 700 EXAM ROOMS ESTIMATED!!
- Publicly demonstrate its endorsement of campaign by extending Mercy Health & Health Project/Mercy Health Community Project logos on collateral materials

#### **Drafts**







(Prescription pad for physician notes to parents)

(Table tents for lobby areas)

- Use Mercy Health's printer/rates for maximum efficiency/savings, and distribution costs
- Invite LRE member to its June, 2020 Practice Manager meeting to preview materials, share partnership, overview of campaign
- Include a "letter of instruction" from LRE/Mercy (SPR to develop) in the mailings to all 90 offices, with a link to a digital tool box of materials as well.
- Share public/media relations opportunities that bring awareness to hospital's embracement of campaign (SPR to develop and facilitate)
- SPR will design all materials, facilitate approvals with LRE & Mercy Health, and include

# August:

Channel 9/10 News: TBD

Work collaboratively to develop a Public Service Announcement for this market



Other Considerations Given Flexibility of 2020 Plan: Second GeoFencing Campaign - Fall, 2020 Account Management and Deployment of all activities, details, updates

###

#### **ATTACHMENT 11**





#### July 29, 2020

9:30 am- 2:30pm Ottawa County Fillmore Street Complex-Administration Building 12220 Fillmore St West Olive, MI 49460

# **LRE Problem Gambling Regional Meeting**

#### Who should attend?

- Prevention Specialists
- Treatment Providers with an interest in gambling disorders
- Stakeholders with an interest in preventing and reducing problem gambling in the LRE Region.

#### What will be addressed?

- Progress Updates for the LRE Strategic Plan for Gambling Disorder Prevention
  - Five local FY20 projects funded by LRE
  - Regional initiatives
- Provide input into regional initiatives for FY2021; including development of a social marketing campaign
- Roll out of Request for Applications (RFA) for FY2021 GDP Projects

#### What is my part?

Provide input and suggestions for how the region can work to....

- improve treatment availability for individuals with a gambling disorder.
- advocate for gambling related issues.
- improve identification and referral to treatment for gambling disorders.
- prevent problem gambling among youth, adults, and seniors.

<u>Facilitators</u>: Kori Bissot and Kelly Kondrat, KWB Strategies

Lunch will be provided

CEU: 2 MCBAP and Social Work hours will be available



# LAKESHORE REGIONAL ENTITY PRESENTS

TRAINING OPPORTUNITY
FOR SUD TREATMENT AND MEDICAL PROFESSIONALS

#### **NEW TRENDS IN MEDICATION ASSISTED TREATMENT**

Attendees will learn about new treatment trends and best practice in: Medication Assisted Treatment techniques, Methamphetamine and Benzodiazepines.

April 22, 2020

Each session limited to 75 attendees
Lakeshore Resource Network
920 E. Tinkham Avenue, Ludington, MI 49431

Space is limited

To register for a specific session, click the link to the date and time desired

10:00 am - 12:00 pm

1:00 pm - 3:00 PM

Social Work CEU's available


MCBAP CEU'S available



R. Corey Waller MD, MS, FACEP, DFASAM is a nationally recognized addiction expert and an actively practicing addiction, pain, and emergency medicine specialist. Dr. Waller has worked extensively with local, state and federal law enforcement on the issues of controlled substance diversion and interdiction. He earned a Master of Science in biology with a neuro-molecular focus at Southwest Texas State University and earned his Medical Degree at the University of Texas Medical School in San Antonio. Dr. Waller completed his emergency medicine residency at Thomas

Jefferson University in Philadelphia and is board certified in emergency medicine and addiction medicine.







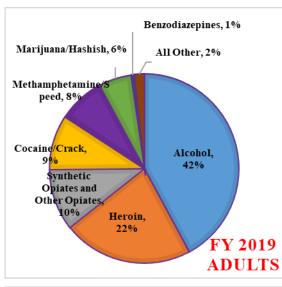
# LRE Funded SUD Prevention Numbers Served FY 20 (10/1/19-2/28/20)

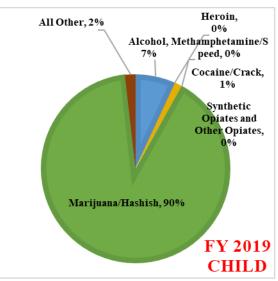
Provider	<b>Total Attendees</b>	Estimated
		Reached
Allegan Community Mental Health	5,883	3,546
Arbor Circle (Kent County)	582	310
Arbor Circle (Muskegon and Ottawa Counties)	5,067	226,767
Cherry Health	5,635	20
District Health Department #10	2,804	370
Family Outreach Center	695	2
Kent County Health Department	14,686	0
Mercy Health	1,288	32,800
Network180	106,548	200
Ottawa County Department of Public Health	284	0
Ottawa County Community Mental Health	620	0
Public Health Muskegon County	3,010	14,075
Wedgwood	7,012	0
Total YTD for the Region	154,114	278,090

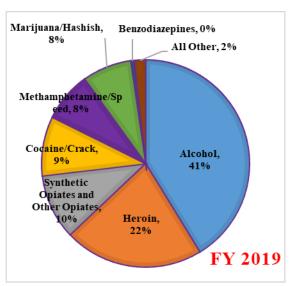
By County		
Allegan	5,883	3,546
Kent	135,158	532
Lake, Mason and Oceana	2,804	370
Muskegon	4,461	86,875
Ottawa	5,808	186,767
Total	154,114	278,090

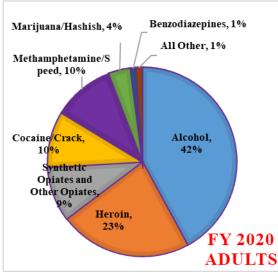
#### **ATTACHMENT 14**

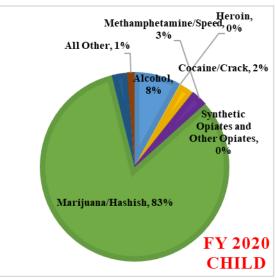
### Admissions by Primary Drug – LRE Totals

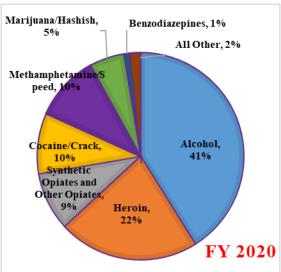












LRE Data: Totals are based on submitted and state accepted BHTEDS records.

